

# Supplemental Information First Quarter 2019

The GEO Group, Inc.'s ("GEO") Unaudited Reconciliation Tables and Supplemental Disclosure presented herein speaks only as of the date or period indicated, and GEO does not undertake any obligation, and disclaims any duty, to update any of this information. GEO's future financial performance is subject to various risks and uncertainties that could cause actual results to differ materially from expectations. The factors that could affect GEO's future financial results are discussed more fully in our reports on Form 10-K, Form 10-Q, and Form 8-K filed with the Securities and Exchange Commission ("SEC"). Readers are advised to refer to these reports for additional information concerning GEO.

The results presented herein are shown as of March 31, 2019.

The GEO Group, Inc. 4955 Technology Way Boca Raton, Florida 33431

Phone: 866-301-4436



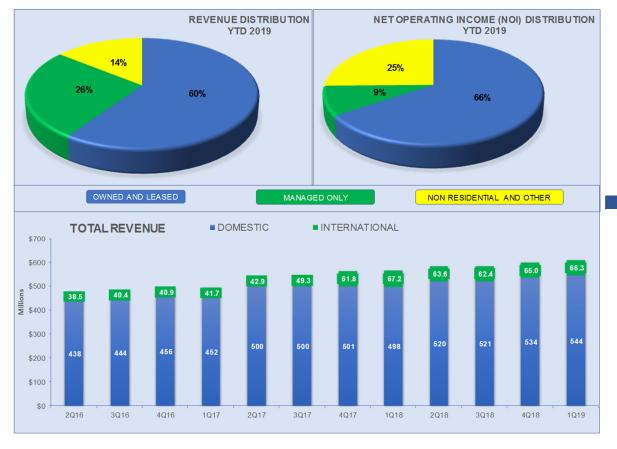
Company Profile	3
Financial Summary - 1	4
Financial Summary - 2	5
Condensed Consolidated Balance Sheets	6
Condensed Consolidated Statement of Operations	7
Reconciliation of Net Income Attributable to GEO to FFO, Normalized FFO and AFFO	8
Reconciliation of Net Income Attributable to GEO to Net Operating Income (NOI), EBITDAre and Adjusted EBITDAre	9
Global Operations Profile	10
Portfolio Operating Metrics	11
Customer Data	12
Property and Equipment	13
Capital Expenditures	14
Debt Maturity Schedule	15
Outstanding Debt	16
Development	17
Idle Facilities	18
Property List	19-22
Definitions	23





The GEO Group, Inc. (NYSE: GEO) is the first fully integrated equity real estate investment trust ("REIT") specializing in the design, financing, development, and operation of correctional, detention, and community reentry facilities around the globe. GEO is the world's leading provider of diversified correctional, detention, community reentry, and electronic monitoring services to government agencies worldwide with operations in the United States, Australia, South Africa, and the United Kingdom. GEO's worldwide operations include the ownership and/or management of 134 facilities totaling approximately 95,000 beds, including projects under development, with a growing workforce of approximately 23,000 professionals.

GEO's mission is to develop innovative public-private partnerships with government agencies around the globe that deliver high quality, cost-efficient correctional, detention, community reentry, and electronic monitoring services while providing industry leading rehabilitation and community reintegration programs to the men and women entrusted to GEO's care.



<sup>\*</sup> In '000 except per share data



Above graph includes a 489-bed expansion of Junee Correctional Centre scheduled to be completed during 2019.

2019 Guidance Summary *	Low-End		Mid-Point	High-End
Revenue	\$	2,458,500	\$ 2,466,000	\$ 2,473,500
NOI	\$	660,500	\$ 664,000	\$ 667,500
Adjusted EBITDAre	\$	482,500	\$ 486,000	\$ 489,500
Adjusted Net Income / Diluted Share	\$	1.44	\$ 1.47	\$ 1.50
AFFO / Diluted Share	\$	2.64	\$ 2.67	\$ 2.70
Capit	Capital Expenditures		\$ 93,000	
	Maintenance		\$ 28,000	
		Growth	\$ 65,000	



Company Profile		Q1 2019		Q1 2018
	_	(unaudited)		(unaudited)
Market Capitalization * **	\$	2,326,790	\$	2,497,446
Share Price **	\$	19.20	\$	20.47
evenues *	•		•	
Owned and Leased: Corrections & Detention	\$	298,430	\$	263,558
Owned and Leased: Community-Based		43,048		41,335
Owned and Leased: Youth Services		22,321		22,385
Managed Only		157,690		162,504
Facility Construction & Design		2,090		-
Non-Residential Services and Other		87,088		75,135
	\$	610,667	\$	564,917
et Operating Income (NOI) *				
Owned and Leased: Corrections & Detention	\$	93,856	\$	82,865
Owned and Leased: Community-Based		11,302		11,564
Owned and Leased: Youth Services		2,731		2,899
Managed Only		14,764		16,236
Non-Residential Services and Other		39,122		32,327
	\$	161,775	\$	145,891
ljusted EBITDAre *	\$	118,481	\$	104,873
O & AFFO				
AFFO per diluted share	\$	0.67	\$	0.57
Funds From Operations (NAREIT) *	\$	60,305	\$	52,277
· · · · · · · · · · · · · · · · · · · ·	\$	60,260	\$	52,581
Funds From Operations (Normalized)				3_,301
Funds From Operations (Normalized) * Adjusted Funds From Operations *			\$	69 761
Adjusted Funds From Operations *  Dividends per share	\$ \$	80,282 0.48	\$ \$	69,761 0.47
Adjusted Funds From Operations * Dividends per share	\$	80,282		
Adjusted Funds From Operations *	\$	80,282 0.48		0.47
Adjusted Funds From Operations * Dividends per share  apital Expenditures * ***  Growth	\$ \$	80,282 0.48 20,071	\$	0.47 38,749
Adjusted Funds From Operations * Dividends per share  apital Expenditures * ***	\$ \$	80,282 0.48	\$	0.47

<sup>\*</sup> Figures in '000s, except per share data

<sup>\*\*</sup> As of quarter-end or year-end as applicable

<sup>\*\*\*</sup> Excludes capital expenditures related to the development of a new corporate headquarters, which project to date totaled \$54.1 million through March 31, 2019.



		Q1 2019	Q1 2018
Portfolio **			
	Owned and Leased: Corrections & Detention	37	35
	Owned and Leased: Community-Based	39	45
	Owned and Leased: Youth Services	9	9
	Managed only	35	38
		120	127
Owned and Le	ased: Corrections & Detention * **		
	Revenue Producing Beds	43,777	41,797
	Occupancy	96%	92%
	Compensated Mandays	3,762,718	3,477,178
	Square Feet	7,689,864	7,475,671
	Available beds at active facilities	338	486
	Under Activation: Design Capacity - Beds	1,000	-
	Square Feet	104,589	-
	Idle Facilities: Design Capacity - Beds	4,376	6,064
	Square Feet	930,608	1,170,197
Owned and Le	ased: Community-Based * **		
	Revenue Producing Beds	9,113	9,320
	Occupancy	74%	71%
	Compensated Mandays	604,388	599,464
	Square Feet	1,379,522	1,628,675
	Available beds at active facilities	188	1,077
	Under Activation: Design Capacity - Beds	400	-
	Square Feet	60,245	-
	Idle Facilities: Design Capacity - Beds	1,256	714
	Square Feet	198,813	111,719
Owned and Le	eased: Youth Services * **		
	Revenue Producing Beds	1,163	1,163
	Occupancy	73%	70%
	Compensated Mandays	76,341	73,779
	Square Feet	727,464	727,464
	Idle Facilities: Design Capacity - Beds	36	68
	Square Feet	14,763	32,703
<b>Managed Only</b>	y* **		
	Revenue Producing Beds	32,030	32,493
	Occupancy	97%	97%
	Compensated Mandays	2,795,404	2,828,940
	Square Feet	9,428,203	9,569,002
	U.S.	5,438,274	5,579,073
	International	3,989,929	3,989,929
Non-Resident	ial Units ***   ****		
	Day Reporting Centers (1)	223,887	246,575
	Youth (2)	46,732	74,096
	BI Electronic & Location Monitoring (3)	18,997,449	15,905,730
	Di Liconomio di Locationi Monitoring	10,001	10,000,100

<sup>\*</sup> Revenue producing beds are not calculated for Reeves County Detention Complex R3 and McCabe Center

5

<sup>\*\*</sup> Excluding idle facilities and projects under activation/construction

<sup>\*\*\*</sup> Non-Residential Units presented in the table are calculated based on number of days within the period multiplied by number of units

<sup>\*\*\*\*</sup> Excluding In-Prison treatment participants

<sup>(1)</sup> Community-Based Services Non-Residential Units include home confinement populations and day reporting center participants

 $<sup>\</sup>hbox{(2) Youth Non-Residential Units include education, counseling, and other outpatient services } \\$ 

<sup>(3)</sup> BI Non-Residential Units include electronic monitoring services and Intensive Supervision and Appearance ("ISAP") participants



	M	As of arch 31, 2019 (unaudited)	Dec	As of cember 31, 2018 (unaudited)
ASSETS				
Cash and cash equivalents	\$	67,728	\$	31,255
Restricted cash and cash equivalents		53,749		51,678
Accounts receivable, less allowance for doubtful accounts		423,596		445,526
Contract receivable, current portion		16,005		15,535
Prepaid expenses and other current assets		43,535		57,768
Total current assets	\$	604,613	\$	601,762
Restricted Cash and Investments		27,282		22,431
Property and Equipment, Net		2,150,627		2,158,610
Contract Receivable		368,698		368,178
Operating Lease Right-of-Use Assets, Net		133,365		-
Assets Held for Sale		4,607		2,634
Deferred Income Tax Assets		29,924		29,924
Intangible Assets, Net (including goodwill)		1,003,143		1,008,719
Other Non-Current Assets		61,807		65,860
Total Assets	\$	4,384,066	\$	4,258,118
LIABILITIES AND SHAREHOLDERS' EQUITY				
Accounts payable	\$	93,458	\$	93,032
Accrued payroll and related taxes		58,079		76,009
Accrued expenses and other current liabilities		189,174		204,170
Operating lease liabilities, current portion		35,210		-
Current portion of finance lease obligations, long-term debt, and non-recourse debt		332,864		332,027
Total current liabilities	\$	708,785	\$	705,238
Deferred Income Tax Liabilities		13,681		13,681
Other Non-Current Liabilities		79,734		82,481
Operating Lease Liabilities		102,238		-
Finance Lease Liabilities		4,179		4,570
Long-Term Debt		2,433,433		2,397,227
Non-Recourse Debt		15,112		15,017
Total Shareholders' Equity		1,026,904		1,039,904
Total Liabilities and Shareholders' Equity	\$	4,384,066	\$	4,258,118

<sup>\*</sup> all figures in '000s



\* all figures in '000s, except per share data

		Q1 2019 (unaudited)		Q1 2018 (unaudited)
Revenues	\$	610,667	\$	564,917
Operating expenses		456,997		426,709
Depreciation and amortization		32,469		31,926
General and administrative expenses	_	46,424	_	41,832
Operating income		74,777		64,450
Interest income		8,396		9,099
Interest expense		(40,280)		(35,869)
Income before income taxes and equity in earnings of affiliates		42,893		37,680
Provision for income taxes		4,840		4,755
Equity in earnings of affiliates, net of income tax provision	_	2,596	_	1,995
Net income		40,649		34,920
Less: Net loss attributable to noncontrolling interests		56		67
Net income attributable to The GEO Group, Inc.	\$	40,705	\$	34,987
Weighted Average Common Shares Outstanding:				
Basic		118,774		121,768
Diluted		119,496		122,304
Net income per Common Share Attributable to The GEO Group, Inc. :				
Basic: Net income per share — basic	\$	0.34	\$	0.29
Diluted: Net income per share — diluted	\$	0.34	\$	0.29
Regular Dividends Declared per Common Share	\$ <u></u>	0.48	\$	0.47
t - II 5 1000				



	Q1 2019 (unaudited)	Q1 2018 (unaudited)
Net Income attributable to GEO  Add (Subtract):	\$ 40,705	\$ 34,987
Real Estate Related Depreciation and Amortization	18,103	17,388
Gain/Loss on real estate assets	1,497	(98)
Equals: NAREIT defined FFO	\$ 60,305	\$ 52,277
Add (Subtract):		
Net Tax Cuts and Jobs Act Impact	-	304
Tax Effect of adjustments to Funds From Operations **	(45)	-
Equals: FFO, normalized	\$ 60,260	\$ 52,581
Add (Subtract):		
Non-Real Estate Related Depreciation & Amortization	14,366	14,538
Consolidated Maintenance Capital Expenditures	(3,634)	(5,323)
Stock Based Compensation Expenses	6,727	5,827
Amortization of debt issuance costs, discount and/or premium and other non-cash interest	2,563	2,138
Equals: AFFO	\$ 80,282	\$ 69,761
Weighted average common shares outstanding - Diluted	119,496	122,304
FFO/AFFO per Share - Diluted		
Normalized FFO Per Diluted Share	\$ 0.50	\$ 0.43
AFFO Per Diluted Share	\$ 0.67	\$ 0.57
Regular Common Stock Dividends per common share	\$ 0.48	\$ 0.47
<ul> <li>* all figures in '000s, except per share data</li> <li>** tax adjustments related to Gain/Loss on real estate assets</li> </ul>		



		Q1 2019 (unaudited)		Q1 2018 (unaudited)
Net Income attributable to GEO	\$	40,705	\$	34,987
Less				
Net loss attributable to noncontrolling interests		56		67
Net Income	\$	40,649	\$	34,920
Add (Subtract):				
Equity in earnings of affiliates, net of income tax provision		(2,596)		(1,995)
Income tax provision		4,840		4,755
Interest expense, net of interest income		31,884		26,770
Depreciation and amortization		32,469		31,926
General and administrative expenses		46,424		41,832
Net Operating Income, net of operating lease obligations	\$	153,670	\$	138,208
Add:				
Operating lease expense, real estate		6,608		7,781
Gain/Loss on real estate assets, pre-tax		1,497		(98)
Net Operating Income (NOI)	\$	161,775	\$	145,891
		Q1 2019 (unaudited)		Q1 2018 (unaudited)
Net Income	\$	40,649	\$	34,920
Add (Subtract):	Ψ	40,043	Ψ	34,320
Income tax provision **		5,199		5,461
Interest expense, net of interest income		31,884		26,770
Depreciation and amortization		32,469		31,926
Gain/Loss on real estate assets, pre-tax		1,497		(98)
EBITDAre EBITDARE	\$	111,698	\$	98,979
Add (Subtract):				
Net loss attributable to noncontrolling interests		56		67
Stock based compensation expenses, pre-tax		6,727		5,827
Adjusted EBITDAre	\$	118,481	\$	104,873
* all fauroe in 1000s				

<sup>\*</sup> all figures in '000s

<sup>\*\*</sup> including income tax provision on equity in earnings of affiliates



#### Global Operating Portfolio by Region \* \*\*

United States	Facilities	Current Beds	Beds 1-Yr Ago
Texas	24	20,943	20,733
California	19	6,317	6,317
Pennsylvania	15	6,068	6,276
Colorado	9	4,347	4,293
New Jersey	7	3,795	4,035
Florida	6	8,502	8,502
Alaska	6	730	730
Louisiana	5	4,042	4,042
New Mexico	5	2,659	2,659
Arizona	4	5,930	5,930
Georgia	4	5,286	5,115
Indiana	3	4,562	4,562
Illinois	3	206	238
Oklahoma	2	4,622	4,622
Alabama	2	1,414	1,414
New York	2	418	418
Ohio	2	300	300
Michigan	1	1,748	1,748
Washington	1	1,575	1,575
Virginia	1	1,536	1,536
North Carolina	1	1,450	1,450
Wyoming	1	342	342
Kansas	1	150	150
Nevada	1	124	124
Utah	1	115	115
South Dakota	1	68	68
South Carolina	1	36	36
United States Total:	128	87,285	87,330

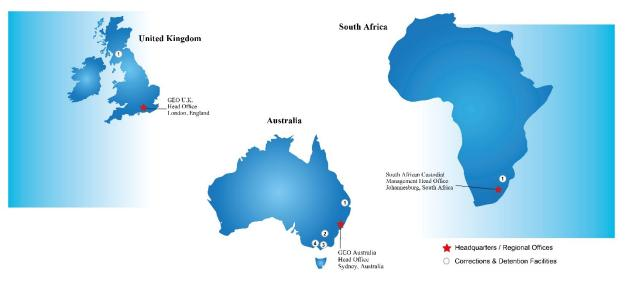
International	Facilities	Current Beds	Beds 1-Yr Ago
Australia	4	4,254	4,588
South Africa	1	3,024	3,024
United Kingdom	1	249	249
ional Total:	6	7,527	7,861

Global:		134	94,812	95,191
Global	Operating Portfolio by	Facility Owner	ship **	
	Company Owned	79	56,089	55,053
	CompanyLeased	20	5,671	5,989
	Managed - Only	35	33,052	34,149
Total		134	94,812	95,191



<sup>\*\*</sup> Bed and Facility counts are shown as of March 31, 2019







				BEDS			YTD 3/31/2019	
	# of Facilities <sup>(1)</sup>	Sq. Ft.	Owned & Leased	Managed Only	Total <sup>(1)</sup>	Revenue*	Compensated Mandays	Occupancy
Eastern Region (FL,GA,IN,LA,MI,VA)	11	3,858,084	1,500	15,731	17,231	\$66,691	1,494,075	96%
Central Region (TX,OK)	3	785,016	3,343	285	3,628	\$14,710	312,873	96%
Western Region (AZ,CA,NM)	18	2,364,681	4,200	6,811	11,011	\$48,469	968,009	98%
Community-based	28	1,238,459	7,569	234	7,803	\$32,279	501,294	72%
Youth Services	10	733,765	1,163	36	1,199	\$22,745	78,268	73%
United States (Ex-Federal) Total:	70	8,980,005	17,775	23,097	40,872	\$184,894	3,354,519	91%
Eastern Region (FL,GA,LA,NC,NY,PA)	10	1,903,002	10,690	-	10,690	\$76,120	905,237	97%
Central Region (TX)	15	3,038,127	18,165	1,072	19,237	\$120,141	1,664,447	96%
Western Region (CA,CO,WA)	5	1,096,048	6,217	-	6,217	\$63,739	493,003	88%
Community-based	12	217,942	1,732	-	1,732	\$11,522	114,155	78%
United States (Federal) Total	42	6,255,119	36,804	1,072	37,876	\$271,522	3,176,842	94%
Aviatralia		2 704 000		4.054	4 054	<b>#50.700</b>	442.020	4000/
Australia	4	2,704,988 124,107	-	4,254 249	4,254	\$59,792	412,920 22,410	100% 100%
United Kingdom South Africa	1	645,834	-	3,024	249	\$1,747	22,410 272,160	100%
	·		<del>-</del>		3,024	\$4,657		
International Total	6	3,474,929	-	7,527	7,527	\$66,196	707,490	100%
BI - Electronic and Location Monitoring						\$63,070	18,997,449	
Community Based						\$23,341	223,887	
Youth Services						\$675	46,732	
Non Residential Total:	: N/A	N/A	N/A	N/A	N/A	\$87,086	N/A	N/A
Owned, Non-Managed & Mgmt Fee only (2	2	286,100	113	1,356	1,469			
Under Activation	2	164,834	1,400	-	1,400			
Idle Facilities	12	1,144,184	5,668	=	5,668			
Other Total (3)		1,595,118	7,181	1,356	8,537	\$969		
							r	
Global Total	: 134	20,305,171	61,760	33,052	94,812	\$610,667	7,238,851 (	93%

<sup>\*</sup> Revenue presented in '000s

<sup>(1)</sup> Bed and Facility counts are shown as of March 31, 2019

<sup>(2)</sup> Includes: 1,356 beds - Reeves County Detention Complex R3, Texas and 113 beds - McCabe Center, Texas

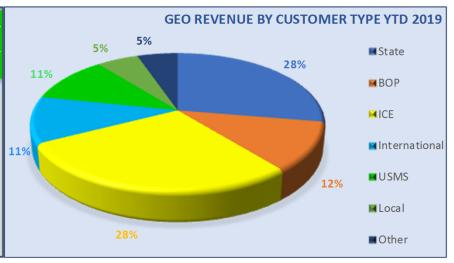
<sup>(3)</sup> Other Total Revenue includes Reeves County Detention Complex R1/2 and R3, Texas, McCabe Center, Texas, facilities under activation, idle facilities, and other revenue

<sup>(4)</sup> Total Compensated Mandays excludes Non-Residential Units



Customer Retention Data	Total	2019	2018	2017	2016	2015
# of Contracts up for Renewal/Rebid	288	18	97	75	46	52
Contract Retention Rate: Owned & Leased	99.1%	100.0%	100.0%	98.4%	100.0%	97.6%
Contract Retention Rate: Managed Only	87.5%	83.0%	93.8%	76.9%	100.0%	80.0%
Retention Rate	96.9%	94.0%	99.0%	94.7%	100.0%	94.2%





Ov	vned & Leased (YTD 2019) **	% of Beds *	% of Revenue
То	p 10 Customers		
1	U.S. Immigration & Customs Enforcement	18.0%	21.7%
2	Federal Bureau of Prisons	14.1%	11.3%
3	United States Marshals Service	9.6%	10.0%
4	State of California	3.0%	2.4%
5	State of Oklahoma	3.1%	1.7%
6	State of New Jersey	2.8%	1.6%
7	State of New Mexico	2.1%	1.6%
8	State of Georgia	1.7%	1.2%
9	State of Texas	1.7%	1.2%
10	Various Others	6.7%	6.8%

	Managed Only (YTD 2019) **	%of Beds *	%of Revenue
Top	o 10 Customers		
1	Australia	5.3%	9.8%
2	State of Florida	9.1%	4.5%
3	State of Arizona	6.9%	3.6%
4	State of Indiana	5.0%	2.0%
5	State of Virginia	1.8%	1.1%
6	United States Marshals Service	1.2%	1.0%
7	South Africa	3.5%	0.8%
8	State of New Mexico	1.0%	0.6%
9	United Kingdom	0.3%	0.3%
10	Various Others	3.2%	2.6%

<sup>\*</sup> Reflect only revenue producing beds

<sup>\*\*</sup> Top ten customers do not reflect non-residential revenue



	As of March 31, 2019 (unaudited)	As of March 31, 2018 (unaudited)
Land	\$ 129,327	\$ 129,421
Buildings and improvements	2,196,672	2,014,145
Leasehold improvements	295,450	297,436
Equipment	209,660	205,790
Furniture, fixtures and computer software	59,784	56,455
Facility construction in progress	 18,490	 104,449
Total	\$ 2,909,383	\$ 2,807,696
Less accumulated depreciation and amortization	(758,756)	(705,685)
Property and equipment, net	\$ 2,150,627	\$ 2,102,011

<sup>\*</sup> all figures in '000s



				(	Q1 2019		Q4 2018									
		Owne	ed & Leased			Managed Only & Other			Owned & Leased					Ma	named Only	
	(	Corrections &	Community	Youth	BI ***			Total	(	Corrections &	Community	Youth	BI ***		naged Only & Other	Total
		Detentions	Based	Services					Detentions		Based	Services		a Other		
Cap-Ex Category																
New facility development	\$	7,681	-	-	-	\$	369	\$ 8,050	\$	7,214	-	-	-	\$	160	\$ 7,374
Existing facility expansion		1,783	46	-	-		-	1,829		2,311	936	48	-		-	3,295
Monitoring equipment & technology		-	-	-	10,192		-	10,192		-	-	-	6,090		-	6,090
Growth		9,464	46	-	10,192		369	20,071		9,525	936	48	6,090		160	16,759
Maintenance		1,573	822	130	555		554	3,634		2,031	591	158	1,649		648	5,077
Facility Improvements		2	126	-	-		189	317		163	37	3	-		419	622
Total Capital Expenditures **	\$	11,039	\$ 994	\$ 130	\$ 10,747	\$ 1	112	\$ 24,022	\$	11,719	\$ 1,564	\$ 209	\$ 7,739	\$	1,227	\$ 22,458



<sup>\*</sup> Amounts in '000s

<sup>\*\*</sup> This table excludes Capital Expenditures related to the development of a new corporate headquarters, which project to date totaled \$54.1 million through March 31, 2019.

<sup>\*\*\*</sup> Electronic and Location Monitoring



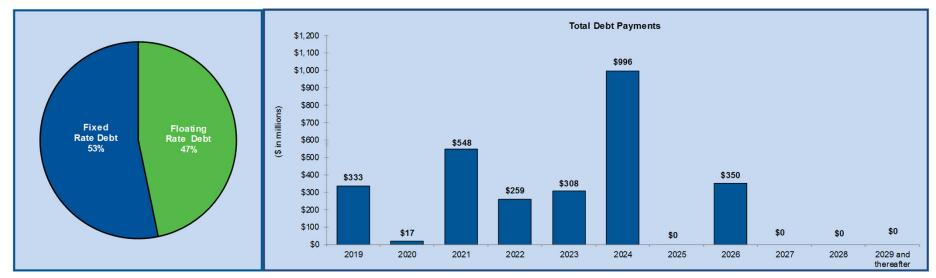
	2019	2020	2	021		2022	:	2023	2	024	2	025		2026		202	7	20	28	2029 & ereafter	Total
Floating Rate Debt																					
Term Loan B Revolver Borrowings	\$ 6,000	\$ 8,000	\$ 52	8,000 29,904	\$	8,000	\$	8,000	\$ 7	46,000	\$	-	·	\$	-	\$	-	\$	-	\$ 	\$ 784,000 529,904
Total Floating Debt	\$ 6,000	\$ 8,000	\$ 53	37,904	\$	8,000	\$	8,000	\$ 7	46,000	\$	•	•	\$	-	\$	-	\$	-	\$ -	\$ 1,313,904
Fixed Rate Debt																					
5.875% Sr. Notes due 2022	\$ -	\$ -	\$	-	\$ 2	250,000	\$	-	\$	-	\$			\$	-	\$	-	\$	-	\$ -	\$ 250,000
5.125% Sr. Notes due 2023	-	-		-			3	300,000		-		-	- 7		-		-		-	-	300,000
5.875% Sr. Notes due 2024	-	-		-		-		-	2	50,000		-	-		-		-		-	-	250,000
6.000% Sr. Notes due 2026	-	-		-		-		-		-		-	-	350,0	00		-		-	-	350,000
Non-Recourse Debt	325,605	7,665		8,068		-		-		-		-			-		-		-	-	341,338
Finance Leases	1,130	1,616		1,758		1,194		-		-		-	-		-		-		-	-	5,698
Total Fixed Debt	\$ 326,735	\$ 9,281	\$	9,826	\$ 2	251,194	\$ 3	300,000	\$ 2	50,000	\$	-		\$ 350,0	00	\$	-	\$	-	\$ -	\$ 1,497,036
Total Debt Payments	\$ 332,735	\$ 17,281	\$ 54	47,730	\$ 2	259,194	\$ 3	308,000	\$ 9	96,000	\$			\$ 350,0	00	\$	-	\$	_	\$ -	\$ 2,810,940

 Weighted Avg. Interest Rates at
 3/31/2019

 Floating
 5.00%

 Fixed
 5.26%

 Total
 5.12%



<sup>\*</sup> These amounts are in '000-s and represent future maturities as of 12/31 of each year

**Debt Covenant Analysis** 



Unsecured Senior Not	es			
Due	<u>2022</u>	<u>2023</u>	2024	2026
Closing Date	10/3/13	3/19/13	9/25/14	4/18/16
Denomination	USD	USD	USD	USD
Original Principal Amount	\$250,000	\$300,000	\$250,000	\$350,000
Principal Amount (end of quarter)	\$250,000	\$300,000	\$250,000	\$350,000
Coupon	5.875%	5.125%	5.875%	6.000%
Yield (on issue date)	5.875%	5.125%	5.875%	6.000%
Maturity Date	1/15/22	4/1/23	10/15/24	4/15/26
Date Callable	1/15/17	4/1/18	10/15/19	4/15/21
Call Price	101.469	102.563	102.938	103.000
Unsecured Senior Notes, net of discount	\$250,000	\$300,000	\$250,000	\$350,000

#### Revolving Credit Facility (as of 3/31/2019)

Capacity	\$900,000	Metric	Current
Outstanding	\$529,904	Total Net Leverage Ratio <sup>(4,5)</sup>	5.2x
Letters of Credit <sup>(1)</sup>	\$61,872	Total Net Senior Secured Leverage Ratio <sup>(5)</sup>	2.7x
Remaining Capacity	\$308,224	Net Interest Coverage Ratio	3.8x
Current Interest Rate Spread	2.25%		
Interest Rate (2)	LIBOR + Spread		

#### Term Loan B (as of 3/31/2019)

5/19/21

Original Principal \$800,000

Outstanding Principal \$784,000

Interest Rate Spread 2.00%

Interest Rate (3) LIBOR + Spread

Maturity Date 3/23/24

- (1) Excludes approximately AUD \$100M of letters of credit issued under a bank guarantee facility in connection with certain performance guarantees
- (2) No LIBOR floor

Maturity Date

- (3) LIBOR floor of 0.75%
- (4) Excludes non-recourse debt
- (5) Net of unamortized debt issuance costs

<sup>\*</sup> Amounts in '000's



Projec	ts Under Developr	ment/Activati	on (as of 3-3°	1-2019)		
	Location	Ownership Type	Number of Beds	Est. Activation  Date	Spent to  Date *	Est. Total
Project						
Philadelphia Residential Reentry Center (1)	Pennsylvania	Owned	70	April 2019	73	183
South Louisiana ICE Processing Center (2)	Louisiana	Owned	1,000	Q3 2019	-	6,000
United States Total			1,070		\$ 73	\$ 6,183
Junee Correctional Centre (3)	Australia	Managed	489	Q4 2019	-	-
Fullham Correctional Centre (4)	Australia	Managed	137	Q3 2020	4,790	55,600
International Total			626		\$ 4,790	\$ 55,600

- \* Amounts in '000s in USD
- (1) The company-owned, 400-bed Philadelphia Residential Reentry Center, formerly known as Hoffman Hall, was activated on April 1, 2019 under a five-year, 70-bed contract with the Federal Bureau of Prisons.
- (2) The company-owned, 1,000-bed South Louisiana ICE Processing Center will be reactivated Q3 2019 under an existing intergovernmental service agreement between Evangeline Parish, Louisiana and ICE.
- (3) Funding for expansion is being provided by Commissioner of Corrective Services for New South Wales, Australia.
- (4) The Department of Justice of the State of Victoria, Australia is reimbursing GEO's investment.



# Idle Facilities (as of 3/31/2019) (1)

Facility	<b>(</b>	Location	Ownership Type	Number of Beds	_	Net Book Value *
	Hudson Correctional Facility (2)	Colorado	Leased	1,250		6,334
	Perry County Correctional Center	Alabama	Owned	690		12,213
	North Lake Correctional Facility	Michigan	Owned	1,748		82,047
	Coleman Hall	Pennsylvania	Owned	350		9,298
<b>United</b> 9	States Total			4,038	\$	109,892

<sup>(1)</sup> Excludes one smaller Youth Services idle facility (36-bed DuPage Interventions), two smaller Corrections & Detention idle facilities (388-bed J.B. Evans Correctional Center and 300-bed Crossroads Reception Center) and five smaller Community-Based Services idle facilities (112-bed Parkview Center, 116-bed Broad Street, 136-bed Roth Hall, 100-bed Walker Hall, and 442-bed Logan Hall).

<sup>(2)</sup> Net book value includes land improvements made to undeveloped land adjacent to the facility.

<sup>\*</sup> Dollar amounts in '000s



										Pro	perty List
	Facility Name	City	State	Years Built/ Renovated	Years Contracted	Primary Customer(s)	Design Capacity	Ownership Type	Term(s)	Renewal Option(s)	Upcoming Renewal Date
OWNED AN	ND LEASED PROPERTIES										
1	U.S. CORRECTIONS & DETENTION  Perry County Correctional Facility	Union Town	Alabama	2006	None	Idle	690	Owned	None	None	None
2	Adelanto ICE Processing Center	Adelanto	California	1990, 1991, 2011, 2012, 2015	May-11	ICE - IGA	1,940	Owned	5 years	5 years	May-21
3	Central Valley MCCF	McFarland	California	1997, 2009/2010	July-18	CDCR	700	Owned	5 years	None	June-23
4	Desert View MCCF	Adelanto	California	1997, 2010, 2013	July-18	CDCR	700	Owned	5 years	None	June-23
5	Golden State MCCF	McFarland	California	1997, 2010	July-18	CDCR	700	Owned	5 years	None	June-23
6	McFarland Female CCF	McFarland	California	1988, 2011, 2014	July-18	CDCR	300	Owned	5 years	None	June-23
7	Mesa Verde ICE Processing Center	Bakers field	California	1989, 2011,2015	March-15	ICE - IGA	400	Owned	5 years	None	February-20
8	Western Region Detention Facility	San Diego	California	1959-1961, 2000	November-17	USMS	770	Leased	1 Year, 10 Months	Four, Two-year	September-19
9	Aurora ICE Processing Center	Aurora	Colorado	1987, 1993, 1998, 2009, 2010, 2011, 2017	September-11 / October- 12	ICE/USMS	1,532	Owned	2 years / 2 years	Four, Two-year / Four, Two-year	September-19/September-20
10	Hudson Correctional Facility	Hudson	Colorado	2009, 2011	None	Idle	1,250	Leased	None	None	None
11	Broward Transition Center	Deerfield Beach	Florida	1998, 2004, 2010, 2011, 2013, 2014	July-15	ICE	700	Owned	1 year	Five, One-year plus One, Six-month extension	June-19
12	D. Ray James Correctional Facility	Folkston	Georgia	1998/1999, 2008/2009, 2011/2012	October-10	BOP	1,900	Owned	4 years	Three, Two-year	September-20
13	Folkston ICE Processing Center	Folkston	Georgia	2005, 2008, 2013, 2017	December-16	ICE - IGA	1,118	Owned	l year	Four, One-year	December-21
14	Riverbend Correctional and Rehabiliation Facility	Milledgeville	Georgia	2011	July-10	GA DOC	1,500	Owned	l year	Forty, One-year	June-19
15	Robert A. Deyton Detention Facility	Lovejoy	Georgia	1984-1986, 2008/2009	February-08	USMS	768	Leased	5 years	Three, Five-year	February-23
16	Crossroads Reception Center	Indianapolis	Indiana	1950, 2000	None	Idle	300	Owned	None	None	None
17 18	Alexandria Staging Facility *	Alexandria Newellton	Louisiana	2014 1994, 1996	November-13	ICE - IGA Idle	400 388	Owned Owned	Perpetual None	None None	Perpetual None
18 19	J.B. Evans Correctional Center Pine Prairie ICE Processing Center	Newellton Pine Prairie	Louisiana Louisiana	1994, 1996 1999, 2008, 2018	None June-15	Idle ICE - IGA	388 1 094	Owned Owned	None 5 years	None None	None June-20
19 20	Pine Prairie ICE Processing Center  LaSalle ICE Processing Center	Pine Prairie Jena	Louisiana Louisiana	1999, 2008, 2018 1998, 2008, 2010/2011, 2017	June-15 November-13	ICE - IGA ICE - IGA	1,094 1,160	Owned Owned	5 years Perpetual	None None	June-20 Perpetual
21	South Louisiana ICE Processing Center	Basile	Louisiana	1993, 1994,1996, 1998, 1999, 2000, 2001, 2010, 2011, 2017		ICE - IGA	1,000	Owned	5 years	None	June-20
22	North Lake Correctional Facility	Baldwin	Michigan	1998/1999, 2002, 2011	None	Idle	1,748	Owned	None	None	None
23	Guadalupe County Correctional Facility	Santa Rosa	New Mexico	1998/1999, 2008	January-99	NMCD - IGA	600	Owned	Perpetual	None	Perpetual
24	Lea County Correctional Facility	Hobbs	New Mexico	1997/1998, 2017	January-99	NMCD - IGA	1,200	Owned	Perpetual	None	Perpetual
25	Queens Private Detention Facility	Jamaica	New York	1971, 1996/1997, 2004	April-19	USMS	222	Owned	l year	Nine, One year options One Six-month extension, plus One-Three month extension, plus Three-Two month extensions	March-20
26	Rivers Correctional Institution	Winton	North Carolina	2000/2001, 2017	April-11	BOP	1,450	Owned	4 years	Three, Two-year	March-21
27	Great Plains Correctional Facility	Hinton	Oklahoma	1990-1992, 1995, 2008, 2011, 2013, 2015, 2018	June-15	BOP	1,940	Owned	5 years	Five, One year plus One Six- month extension	May-20
28	Lawton Correctional Facility	Lawton	Oklahoma	1998,1999, 2005, 2006, 2015	July-18	OK DOC	2,682	Owned	l year	Four, automatic One-year	June-19
29	Moshannon Valley Correctional Center	Phillipsburg	Pennsylvania	2005, 2006, 2013	April-16	ВОР	1,878	Owned	5 years	Five, One year plus One Six-month extension	March-21
30	Brooks County Detention Center	Falfurrias	Texas	2001, 2011	March-13	USMS IGA	652	Owned	Perpetual	None	Perpetual
31	Coastal Bend Detention Center	Robstown	Texas	2008, 2009	July-12	USMS/Hidalgo County	1,176	Owned	Perpetual	None	Perpetual
32	East Hidalgo Detention Center	LaVilla	Texas	2001, 2002, 2004, 2005, 2007, 2011	July-12	USMS IGA	1,300	Owned	Perpetual	None	Perpetual
33	Big Spring Correctional Center	Big Spring	Texas	1940, 1960, 1982, 1991, 1994, 1996, 2001, 2009, 2010, 2011, 2012, 2018	December-17	ВОР	1,732	Owned	2 years	Eight, One Year	November-19
34	Flightline Correctional Center	Big Spring	Texas		December-17	BOP	1,800	Owned	2 years	Eight, One Year	November-19
35	Joe Corley Processing Center	Conroe	Texas	2008, 2017, 2018	July-08 / September-18	USMS / ICE	1,517	Owned	Perpetual / 5 years	None /Five-year	Perpetual/August-23
36	Kames Correctional Center	Karnes City	Texas	1995	February-98	USMS - IGA	679	Owned	Perpetual	None	Perpetual
37	Kames County Residential Center	Karnes City	Texas	2011, 2012, 2014, 2015	December-10	ICE - IGA	1,158	Owned	5 years	One, Five-year	December-20
38	Montgomery Processing Center	Conroe	Texas	2011, 2012, 2014, 2013	September-18	ICE - ICE	1,000	Owned	10 months	Nine, One-year	July-19
39	Eagle Pass Correctional Facility	Eagle Pass	Texas	2008, 2018	October-18	ID DOC	661	Owned	2 years	None None	September - 20
40	Rio Grande Detention Center	Laredo	Texas	2007, 2008	October-08	USMS	1,900	Owned	5 years	Three, Five-year	September-23
41	South Texas ICE Processing Center	Pearsall	Texas	2004, 2005, 2012	December-11	KE	1,904	Owned	11 months	Four, One-year plus One, Six month extension, One Year extension, plus One Six-month extensions, plus One 5- day extension, Plus One 6-month extension	June-19
42	Val Verde Correctional Facility	Del Rio	Texas	2000, 2001, 2005, 2007	January-01	USMS - IGA	1,407	Owned	Perpetual	None	Perpetual
42 43	Val Verde Correctional Facility Tacoma ICE Processing Center	Del Rio Tacoma	Texas Washington	2000, 2001, 2005, 2007 2003, 2004, 2009, 2010, 2012	January-01 September-15	USMS - IGA ICE	1,407 1,575	Owned Owned	Perpetual 1 year	None Nine, One-year	Perpetual September-19
					prenaver-13	R.L.	1,2/3	Owned	ı yeai	. ч.е, оле-уеаг	эергениен-19
*.	Alexandria Staging Facility was activated pursuant to an am	mendment under the Las.	Salle ICE Processing	g Center contract.							



COMMEN	Facility Name	City	State	Years Built/ Renovated	Years Contracted	Primary Customer(s)	Design Capacity	Ownership Type	Term(s)	Renewal Option(s)	Upcoming Renewal Date
1	Alabama Therapeutic Education Facility	Columbiana	Alabama	1962	August-17	AL DOC	724	Owned	2 years	None	August-19
2	Cordova Center	Anchorage	Alaska	1974-1979, 2001, 2013	January-13 / March-13	BOP / AK DOC	296	Owned	2 years / 4 months	Three, One-year plus One, Six month, plus one, one year renewalFour, One-year plus One Five month, plus Two, One month, plus One, Five Month, plus four, one month, plus four, one month, plus three, two month extension	June-19/April-19
3	Midtown Center	Anchorage	Alaska	Early 1950s, 1972, 1998	March-13	AK DOC	32	Owned	4 months	Four, One-year plus One Five month, plus Two, One month, plus One, Five Month, plus four, one month, plus three, two month extension	April-19
4	Northstar Center	Fairbanks	Alaska	1970, 1975, 1995	September-16	AK DOC	143	Leased	10 months	Four-One year	June-19
5	Parkview Center	Anchorage	Alaska	1971, 1976	March-13	Idle	112	Owned	None	None	None
6	Seaside Center	Nome	Alaska	1999, 2016	Feburary-14	AK DOC	62	Owned	5 months	Four, One-year plus One Six-month, plus One-Five month extension, plus one, two month extension	May-19
7	Tundm Center	Bethel	Alaska	1960/1970	February-12	AK DOC	85	Owned	5 months	Four, One-year plus Two Six-month, plus One Five- month extension, plus One, Three-month, plus One, One Month, plus Three, One month extensions, plus three, one-month extension, plus one, two month extension	April-19
8	El Monte Center	El Monte	California	1960, 2004, 2012	July-13	ВОР	70	Leased	1 year	Three, One year plus One, Four month Option, Plus One, One year option, plus One 6-month extension	June-19
9	Long Beach Community Reentry Center	Long Beach	California	1997	January-17	CDCR	112	Leased	2 years 5 months & 9 days	Two, One-year	June-19
10	Marvin Gardens Center	Los Angeles	California	1962, 1965, 1990, 2017	December-18	BOP	60	Leased	1 year	Four, One-year Options	November-19
				,,,					.,	, , , , , , , , , , , , , , , , , , ,	
11	Oakland Street Center	Oakland	California	1904, 1911, 2000s	November-08	BOP	69	Owned	3 years	Seven, One year, plus One, Six month extension	April-19
12	Taylor Street Center	San Francisco	California	1907, 2010, 2011	April-16 / July-17	BOP / CDCR	240	Owned	1 year / 3 years	Four, One year/Two, One Year Options	March-20/June-20
13	Arapahoe County Residential Center	Littleton	Colorado	2006	July-18	Arapahoe Community Corrections Board	240	Owned	1 year	None	June-19
14 15	Cheyenne Mountain Reentry Center Community Alternatives of El Paso County	Colorado Springs Colorado Springs	Colorado	2005 1991 1998 2000	July-18 July-18	CO DOC  3rd Judicial District Community Corrections Board	750 240	Owned Owned	1 year 1 year	Four, One-year None	June-19 June-19
16	Correctional Alternative Placement Services	Craig	Colorado	1919-1924, 1990	July-18	14th Judicial District Community Corrections Board	45	Owned	1 year	None	June-19
17 18	Tooley Hall Williams Street Center	Denver Denver	Colorado Colorado	1986, 1998 1890	July-18	City & County of Denver	70 84	Owned Owned	1 year	None None	June-19 June-19
19	Grossman Center	Leavenworth	Kansas	2002, 2003, 2010	July-18 November-12	City & County of Denver BOP	150	Leased	1 year 2 years	Three, One-year, One 6 month, plus One, One-year extension	April-19
20	Albert "Bo" Robinson Assessment & Treatment Center	Trenton	New Jers ey	1963, 1997, 2009	July-16/July-14	NJ DOC/NJ State Parole Board	900	Owned	2 years/3 years	Two, One year/Three, One year	June-19/June-19
21	Delaney Hall	Newark	New Jersey	1999/2000, 2008	January-17/January-17	Union & Essex Counties/NJ State Parole Board	1,200	Owned	1 years/5 years	One, Six month plus Two, One year options/None	June-19/December-21
22	Logan Hall	Newark	New Jersey	1929, 2004	July-14	Idle	442	Leased	3 years	None	None
23 24	Talbot Hall The Harbor	Kearny Newark	New Jersey New Jersey	1919, 1998 1929, 1999, 2008	July-16 July-16	NJ DOC NJ DOC	536 260	Leased Leased	2 years 2 years	One, One year option One, One year option	June-19 June-19
25	Toler Hall	Newark	New Jersey	1992, 2004	May-12	ВОР	113	Leased	2 years	Three, One-year, Plus Two 6 month Extensions, plus One, Six-month extension, plus Two 6-month extension	April-19
26	Tully House	Newark	New Jersey	1929, 1999	July-16	NJ DOC	344	Owned	2 years	One, One year, Plus One	June-19
27	New Mexico Men's Recovery Academy	Los Lunas	New Mexico	No Real Property	July-15	NM DOC	174	Managed	4 years	year extension None	June-19
28	New Mexico Women's Recovery Academy	Alberquerque	New Mexico	No Real Property	July-15 July-15	NM DOC	60	Managed	4 years	None	June-19
29	Las Vegas CCC	Las Vegas	Nevada	1978, 2004	Feburary-16	ВОР	124	Owned	1 year	Four, One-year extensions	January-20
									- ,	, ,	



	Facility Name	City	State	Years Built/ Renovated	Years Contracted	Primary Customer(s)	Design Capacity	Owners hip Type	Term(s)	Renewal Option(s)	Upcoming Renewal Date
COMMUNITY 30	V-BASED SERVICES  Bronx Community Re-entry Center	Bronx	New York	1966, 1998, 2009, 2012, 2015	August-14	ВОР	196	Leased	l year	One, One-year, Plus One, One-year and three months, Plus Two, One year Options	October-19
31	ADAPPT	Reading	Pennsylvania	1909, 1919, 1929, 1986, 1989	February-19	PA DOC	64	Owned	l year	Four, one year options	January-20
32	Alle Kiski Pavilion	Arnold	Pennsylvania	1901, 1990	February-19	PA DOC	104	Owned	l year	Four, one year options	January-20
33	Broad Street	Philadelphia	Pennsylvania	1910	None	Idle	116	Leased	None	None	None
34	Chester County	Chester	Pennsylvania	1923	February-19	PA DOC	149	Leased	l year	Four, one year options	January-20
35	Coleman Hall	Philadelphia	Pennsylvania	1919, 2001	None	Idle	350	Owned	None	None	None
36	Philadelphia Residential Reentry Center*	Philadelphia	Pennsylvania	2008	April-19	ВОР	400	Owned	l year	Four, one year options	March-20
37	Roth Hall	Philadelphia	Pennsylvania	1999	None	Idle	136	Leased	None	None	None
38	Scranton Facility	Scranton	Pennsylvania	No Real Property	February-19	PA DOC	100	Leased	l year	Four, one year options	January-20
39	Walker Hall	Philadelphia	Pennsylvania	2002	None	Idle	100	Leased	None	None	None
40	Community Alternatives of The Black Hills	Rapid City	South Dakota	1989, 1998, 2007	October-16	BOP	68	Owned	l year	Four, One year plus 6 months	September-19
41	Beaumont Transitional Treatment Center	Beaumont	Texas	1940, 1950, 1967, 1975, 1986, 1997	September-03	TDCJ	180	Owned	2 years	Five, Two year plus Five, One year	August-19
42	Leidel Comprehensive Sanction Center	Houston	Texas	1930, 1960, 2005, 2006, 2012	January-16	BOP	190	Owned	l year	Four, One year	December-19
43	McCabe Center	Austin	Texas	1962, 2012	N/A	Third Party Tenant	113	Owned -Not Managed	N/A	N/A	N/A
44	Mid Valley House	Edinburg	Texas	1985, 2001, 2014	July-14	ВОР	128	Owned	l year	One, One-year, Plus One- year and three months, Plus Two, One year options	October-19
45	Reality House	Brownsville	Texas	1983, 2011	August-11	ВОР	94	Owned	2 years	Three, One-year, Two Six month, One, Eight month, One, Seven month extension, plus One five- month extension	April-19
46	Southeast Texas Transitional Center	Houston	Texas	1960, 1967, 1970, 1984, 1997, 1998, 2008, 2012, 2018	September-03	TDCJ	500	Owned	2 years	Five, Two year plus Five, One year	August-19
47	Salt Lake City Center	Salt Lake City	Utah	1970, 1977, 2004	June-16	ВОР	115	Owned	l year	Four, One year	May-19
48	Casper Reentry Center	Casper	Wyoming	1984, 1994, 2004/2005, 2007	January-17/January- 18/April-17/June 18	BOP/Lummi Nation/Bureau of Indian Affairs/Natrona	342	Owned	1 year/10 months/1 year/2 years	Four, One year/One Year/One, Five month extension, Plus One, One month, Plus One, Three month extension, Plus one four - month extension/None	December-19 /December- 19/April-19/June-20

<sup>\*</sup>In 1Q 2019 Hoffman Hall was renamed the Philadelphia Residential Reentry Center



Part												
		Facility Name	City	State		Years Contracted			Ownership Type	Term(s)		Upcoming Renewal Date
	VOLTUS				Built/ Renovated		Cus tomer(s)	Capacity			Option(s)	
Section   Continue	YOUTHS	ERVICES										
Process	1	Southern Peaks Regional Treatment Center										
Part	2											
State   March   Marc	5 4											
	5			***************************************	1999, 2000							
	6		-		1930s, 1960, 1982, 1985, 1987, 1989, 1999,		-					
	7											
March   Control   State   St	8											
	9		Shelby	Ohio	1900, 1935, 1965, 1992	June-05	Various Counties		Owned		None	None
		Camp Aspen			No Real Property	August-14	SC Dept. of Juvenile Justice		Managed			
Appendix Delivery Name   France   Appendix   France   Appendix   France   Appendix   France   Appendix   France   Appendix   France   Appendix   Appendix   France   Appendix	11	Hector Garza Center	San Antonio	Texas	1986, 1987, 2006	June-05	TYC	139	Owned	None	None	None
Adjust Start From From Work   From From From From From From From From	MANAGE	D-ONLY FACILITIES										
Adjust Start From From Work   From From From From From From From From												
	1											
Action Companies Companies (Linguage Companies Companies Companies Companies (Linguage Companies Compani	3								Managed			
Best   Best   Section of the Contention of Information Parish   Section	4				2004, 2010							
Concess the Concess and Administration Facility   Concess for Principle   P	5											
Name   Name   Name   Concessional reliabilishment bridge   Name	6	-								. ,		
Second lange Contentional and Multiplican Proofity   South Rep   Floride   1966, 1967, 2007, 2	7					*		***				*
Part	8	Moore Haven Correctional and Rehabiliation Facility	Moore Haven	Florida	1995, 1999, 2007	February-14	FL DMS	985	Managed	3 years	Unlimited, Two-year	January - 21
Part	9	South Bay Correctional and Rehabiliation Facility	South Bay	Florida	1996, 1997, 2001, 2004, 2005, 2007, 2012	July-09	FL DMS	1,948	Managed	3 years	Unlimited, Two-year	June-20
Part	10	Navy Castle Compational Facility	Now Coatl-	Indiana	2001 2012	Ionnom: 06	INDOC	2 106	Managad	Avon	Two, Five-year plus	Ionuani 20
Part	10	New Castle Correctional Facility	New Castle	indiana	2001, 2012	January-06	IN DOC	3,190	Managed	4 years	One Six-month	January-20
Part											One Four year plus one	
Part												
12   Northean New Mesco Datenties Facility   Clayton   New Mesico   2006   August 48   NMCD/KA   6.5   Managed   21 years 11 months   Unimised, Geo-year   Jane-2-9	11	Heritage Trail Correctional Facility	Plamfield	Indiana	1890, 1900, 1921, 1961	March-11	IN DOC	1,066	Managed	4 years		June-20
13   Columbiana Guary Jal   Lason   Glato   1997   January-14   Columbiana Guarty   200   Managed   2 years   Two, Two-year   Describer-19   14   Gorge Will Christmond Feeling   Thomas   1902, 1998   1902,											extension	
13   Columbiana Guary Jal   Lason   Glato   1997   January-14   Columbiana Guarty   200   Managed   2 years   Two, Two-year   Describer-19   14   Gorge Will Christmond Feeling   Thomas   1902, 1998   1902,												
13   Columbiana Guary Jal   Lason   Glato   1997   January-14   Columbiana Guarty   200   Managed   2 years   Two, Two-year   Describer-19   14   Gorge Will Christmond Feeling   Thomas   1902, 1998   1902,	12	Northeast New Mexico Detention Facility	Clayton	New Mexico	2008	August-08	NMCD IGA	625	Managed	21 years 11 months	Unlimited, One-year	June-30
14   Congrey W. Hill Convectional Facility   Thomstone   Permit Symmin   19   Delemon Country   151   Managed   5 years   Two-year-options   December 23   15   Contail Teams December 24   15   Kaney Country   152   Kaney Country   152   Kaney Country   153   Managed   Propriental   None   Perpettal   15   Kaney Country   152   Kaney Country   153   Managed   Propriental   None   Perpettal		·	•			· ·				*		
15   Central Face December Facelity   San Antaness   1902, 1909, 1903, 2000   Oxtober-16   ISSNS-EAA   648   Managed   Propersal   None   Propertial   100   Free   100   Fr	13	Columbiana County Jail	Libson	Ohio	1997	January-14	Columbiana County	200	Managed	2 years	Two, Two-year	December-19
States County Detention Centric   Buckert We Team 1920   May-97   Labort County   285   Managed   Propertial   None   Propential   18   Reves County Detention Complex B3   Proc   Team 2003, 2006, 2010   July-17   BOP   1,36   Managed   Propertial   None   Propential   Propertial   Proc   Propential   Propertial   Proc   Propential   Proc   Propential   Propertial   Proc   Propential   Propertial   Proc   Propential   Propertial   Proc   Propential   Proc   Proc   Propential   Proc   Propential   Proc   Propential   Proc   Propential   Proc   Propential   Proc   Propential   Proc												
Percent   Perc					1962, 1989, 1990, 2006, 2010							
Reverse Country Detention Complex B3												
Lawsenceville Cornectional Center   Lawsenceville   Veginia   1996, 1998, 2011   August-18   VA DOC   1,556   Managed   5 years   Tex, One-year extensions   July-23	18	Reeves County Detention Complex R3	Pecos	Tevas	2003 2006 2010			1 356	Managed	l vear	Two-Six month extension	June-19
ACOUNTYCITY ALLS  20 Afkanchea City Jud Afkanchea City Jud Afkanchea Cidifornia No Real Property July-16 City of Afkanchea 71 Managed 1 year Free, One-year June-19 21 Bakdwin Pack City Jud Bakdwin Pack Cidifornia No Real Property July-36 City of Bakdwin Pack 22 Managed 3 years Unlimited Three-year June-21 22 Downsey (Sty Jud Downsey Cidifornia No Real Property Sovember-14 City of Florency 33 Managed 3 years Two, Dee-year Ordered-19 23 Frontana City Jud Free, One-year, Three		neeves county becomes competite	1000	10,43	2003, 2000, 2010	July 17	50.	1,000	Managea	. year	1 WO SIKINDIKII CACIISIOII	June 17
LACOINTCITY JAILS  20 Allambra City Jail Allambra City Jail Baldwin Park City Jail Baldwin Park City Jail Baldwin Park City Jail Dowey California No Real Property July-01 City of Baldwin Park 12 Managed 3 years Unlimited Three-year June-21 Dowey City Jail Dowey California No Real Property November-14 City of Downey 33 Managed 3 years Two, One-year October-19 Five, One-year However City of Downey California No Real Property November-14 City of Downey 33 Managed 3 years Two, One-year October-19 Five, One-year Three One-year City of Downey California No Real Property Plas One-19 Five, One-year Three One-year City of Downey City of Footnam City Jail Search City Jail Guiden Gove City Jail Guiden Gove California No Real Property July-15 City of Garden Grove 16 Managed 3 years Unlimited Three-year June-21 City of Ontario City Jail Montebello City Jail Montebello City Jail Montebello City Jail Montebello City Jail No Real Property July-14 City of Ontario 44 Managed 2 years One, Five-year, Plais Three, Sar Two-year June-20 Two-year June-	19	Lawrenceville Correctional Center	Lawrenceville	Virginia	1996, 1998, 2011	August-18	VA DOC	1,536	Managed	5 years	Ten, One-year extensions	July-23
LACOINTCITY JAILS  20 Allambra City Jail Allambra City Jail Baldwin Park City Jail Baldwin Park City Jail Baldwin Park City Jail Dowey California No Real Property July-01 City of Baldwin Park 12 Managed 3 years Unlimited Three-year June-21 Dowey City Jail Dowey California No Real Property November-14 City of Downey 33 Managed 3 years Two, One-year October-19 Five, One-year However City of Downey California No Real Property November-14 City of Downey 33 Managed 3 years Two, One-year October-19 Five, One-year Three One-year City of Downey California No Real Property Plas One-19 Five, One-year Three One-year City of Downey City of Footnam City Jail Search City Jail Guiden Gove City Jail Guiden Gove California No Real Property July-15 City of Garden Grove 16 Managed 3 years Unlimited Three-year June-21 City of Ontario City Jail Montebello City Jail Montebello City Jail Montebello City Jail Montebello City Jail No Real Property July-14 City of Ontario 44 Managed 2 years One, Five-year, Plais Three, Sar Two-year June-20 Two-year June-												
LACOINTCITY JAILS  20 Allambra City Jail Allambra City Jail Baldwin Park City Jail Baldwin Park City Jail Baldwin Park City Jail Dowey California No Real Property July-01 City of Baldwin Park 12 Managed 3 years Unlimited Three-year June-21 Dowey City Jail Dowey California No Real Property November-14 City of Downey 33 Managed 3 years Two, One-year October-19 Five, One-year However City of Downey California No Real Property November-14 City of Downey 33 Managed 3 years Two, One-year October-19 Five, One-year Three One-year City of Downey California No Real Property Plas One-19 Five, One-year Three One-year City of Downey City of Footnam City Jail Search City Jail Guiden Gove City Jail Guiden Gove California No Real Property July-15 City of Garden Grove 16 Managed 3 years Unlimited Three-year June-21 City of Ontario City Jail Montebello City Jail Montebello City Jail Montebello City Jail Montebello City Jail No Real Property July-14 City of Ontario 44 Managed 2 years One, Five-year, Plais Three, Sar Two-year June-20 Two-year June-	MANACE	D ONI VEACH THES										
Altumbra Cy, Jail Altumbra California No Real Property July-16 City of Altambra 71 Managed 1 year Five, One-year June-19 Davency City Jail Baktwin Park Cy, July Baktwin Park Cy, July Baktwin Park Cy, July Baktwin Park Cy, July Downey California No Real Property July-03 Cry of Baktwin Park 32 Managed 3 years Unlimited Three-year June-21 Downey City Jail Downey California No Real Property November-14 City of Downey 3 Managed 3 years Unlimited Three-year June-21 Downey City Jail Downey City Jail Downey California No Real Property July-15 City of Garden Grove 16 Managed 3 years Unlimited Three-year June-19 Daviney City Jail Garden Grove City Jail Garden Grove California No Real Property July-14 City of Montebello 35 Managed 2 years Ontario City July-14 City of Ontario 44 Managed 3 years Unlimited Three-year June-20 Daviney City Jail Ontario California No Real Property July-14 City of Ontario 44 Managed 3 years Unlimited Three-year June-20 Daviney City Jail Ontario California No Real Property July-14 City of Ontario 44 Managed 3 years Unlimited Three-year June-20 Daviney City Jail Ontario California No Real Property July-14 City of Ontario 44 Managed 3 years Unlimited Three-year June-20 Davine City Jail Ontario California No Real Property July-14 City of Ontario 44 Managed 3 years Two-Tree-year June-20 Davine City Jail Ontario California No Real Property July-14 City of Ontario 44 Managed 3 years Two-Tree-year June-20 Davine City Jail Ontario Correctional Centre West Sale, AUS Vetoria 1997, 2002 Jaily-12 Vetoria Ministry of Corrections 717 Managed 4 years 19 years 4 months October-35 Fullam Nals Challenge Community Unit West Sale, AUS Vetoria 1997, 2002 Jaily-12 Vetoria Ministry of Corrections 68 Managed 4 years 19 years 4 months October-35 Fullam Nals Challenge Community Unit West Sale, AUS Vetoria 1997, 2003 September-11 UK Home Office 2 49 Managed 5 years Two-Tree-year Man-2-4 Dungwell Indused Industry Industry Special Centre Correctional Centre Louis Trickalt, SA South Africa 2003, 2008 February-27 RSA Oppt of C	MANAGE											
Baldwin Park City Jail Baldwin Park City Jail Baldwin Park City Jail Downey Chy Jail Downey Chy Jail Downey Chy Jail Downey Childronia No Real Property November-14 City of Downey St. Jain Managed 3 years Two. One-part October-19 Fee, One-year, Three One-part No Real Property February-47 City of Fontana 25 Managed 5 years February-47 City of Fontana 25 Managed 5 months Park Conte-year, Three One-park Contents of the Contents of		LA COUNTY CITY JAILS										
Downey Cry Juli Downey California No Real Property November-14 Cry of Downey 33 Managed 3 years Two Onc-year October-19 Five Onc-year Two Onc-year Five Onc-	20	Alhambra City Jail	Alhambra	California	No Real Property	July-16	City of Alhambra	71	Managed	l year	Five, One-year	June-19
Downey City Jail Downey California No Real Property November-14 City of Downey 33 Managed 3 years Five, One-year October-19 Five, One-year, Three One-year, Indicated Transport of City of Fontana 25 Managed 5 months Five, One-year, Three One-year, Iplus One, Titree-year, Plass One, One Year Edension 1 one Plass One, One Year Edension 1 one Plass One, One Year Edension 2 one William State Challed State Stat	21	Baldwin Park City Jail	Baldwin Park	California	No Real Property	July-03	City of Baldwin Park	32			Unlimited Three-year	June-21
Fontana Cty Jail Fontana California No Real Property February-47 City of Fontana 25 Managed 5 months Plus One, One Year Extension  24 Garden Grove City Jail Garden Grove California No Real Property July-15 Cây of Garden Grove 16 Managed 3 years Undimited Three-year June-21  25 Montebello City Jail Montebello California No Real Property July-14 Câty of Montebello 35 Managed 2 years Two-year, Plus One, Tw	22			California				33				
Petruary-0/ City of Fontana (art) Jani Fontana (art) Fonta												
Etension  Garden Grove City Jail Garden Grove California No Real Property July-15 City of Garden Grove 16 Managed 3 years Unlimited Three-year June-21  Montebello City Jail Montebello California No Real Property July-14 City of Montebello 35 Managed 2 years Two-year Plus One, Two-year Plus Three-year June-20  NTERNATIONAL  NTERNATIONAL  Arthur Gorrie Correctional Centre Brisbane, AUS Queensland 1992 January-08 Queensland Corrective Services 890 Managed 5 years Sistemonth extensions  Fulham Correctional Centre West Sale, AUS Victoria 1997, 2002 July-12 Victoria Ministry of Corrections 717 Managed 4 years 19 years 4 months October-35  Fulham Nalu Callelenge Community Unit West Sale, AUS New South Wales 1993 March-14 New South Wales Corrective Services 127* Managed 5 years Two, Five-year March-24  Dangavel House Immigration Removal Centre June-2, AUS New South Wales 2003, 2008 February-02  RSA Dept. of Correctional Services 3,024 Managed 25 years Three, One year plus two-year March-24  September-19  September-19	23	Fontana City Jail	Fontana	California	No Real Property	February-07	City of Fontana	25	Managed	5 months		June-19
24 Garden Grove City Jail Garden Grove California No Real Property July-15 City of Garden Grove 16 Managed 3 years Unlimited Three-year June-21 25 Montebello City Jail Montebello California No Real Property July-14 City of Montebello 35 Managed 2 years One, Two-year, Plus One, Two-year, Plus One, Two-year, Plus One, Two-year June-20 26 Ontario City Jail Ontario California No Real Property July-14 City of Ontario 44 Managed 3 years Two, Three-year June-20 27 No. Three-year June-20 28 No. Three-year June-20 28 No. Three-year No. Three-year June-20 29 No. Three-year No. Three-year June-20 29 No. Three-year No. Three-												
NTERNATIONAL.  1 Arthur Gorrie Correctional Centre Brisbane, AUS Queensland 1992 January-08 Queensland Corrective Services 890 Managed 5 years Two-year June-20  2 Fulham Correctional Centre West Sale, AUS Victoria 1997, 2002 July-12 Victoria Ministry of Corrections 717 Managed 4 years 19 years 4 months October-35  Fulham Nalu Challenge Community Unit West Sale, AUS Victoria 1997, 2002 July-12 Victoria Ministry of Corrections 68 Managed 4 years 19 years 4 months October-35  3 Junee Correctional Centre June, AUS New South Wales 1993 March-14 New South Wales Correctives Services 1279 Managed 5 years Two, Five-year March-24  4 Dungavel House Immigration Removal Centre Stratayen, SCO United Kingdom 2013 September-11 U.K. Home Office 249 Managed 5 years Three, One year plus two-year September-19  5 Kutama Sinthumule Correctional Centre Louis Trichardt, SA South Africa 2003, 2008 February-02 RSA Dept. of Correctional Services 3,024 Managed 25 years None February-27	24	Garden Grove City Jail	Garden Grove	California	No Real Property	July-15	City of Garden Grove	16	Managed	3 years		June-21
Two-year  Two-year  1 Arthur Gorrie Correctional Centre  Brisbane, AUS  Victoria  1992  January-08  Queensland Corrective Services  890  Managed  5 years  One, Five-year, Plus Three, Six-month extensions  June-19  Fulham Nalu Challenge Community Unit  West Sale, AUS  Victoria  1997, 2002  July-12  Victoria Ministry of Corrections  717  Managed  4 years  19 years 4 months  October-35  Fulham Nalu Challenge Community Unit  West Sale, AUS  Victoria  June-AUS  New South Wales  1993  March-14  New South Wales Correctives  1279  Managed  5 years  Two, Five-year  March-24  Dungavel House Immigration Removal Centre  Strathaven, SCO  United Kingdom  2013  September-11  UK. Home Office  249  Managed  5 years  Three, One year plus two-year  Strathaven, SCO  United Kingdom  2013  September-19  year  5  Kutama Sinthumule Correctional Centre  Louis Trichardt, SA  South Africa  2003, 2008  February-07  RSA Dept. of Correctional Services  3,024  Managed  25 years  None  February-07	25	Montebello City Jail	Montebello	California	No Real Property	July-14	City of Montebello	35	Managed	2 years		June-20
INTERNATIONAL  1 Arthur Gorrie Correctional Centre Brisbane, AUS Queensland 1992 January-08 Queensland Corrective Services 890 Managed 5 years One, Five-year, Plus Three, Six-month extensions June-19  2 Fulham Correctional Centre West Sale, AUS Victoria 1997, 2002 July-12 Victoria Ministry of Corrections 717 Managed 4 years 19 years 4 months October-35  Fulham Nalu Challenge Community Unit West Sale, AUS Victoria 1993 July-12 Victoria Ministry of Corrections 68 Managed 4 years 19 years 4 months October-35  3 June-Correctional Centre June, AUS New South Wales 1993 March-14 New South Wales Corrective Services 1279 Managed 5 years Two, Five-year March-24  4 Dungavel House Immigration Removal Centre Strathaven, SCO United Kingdom 2013 September-11 U.K. Home Office 249 Managed 5 years Three, One year plus two-year  5 Kutama Sinthuruale Correctional Centre Louis Trichardt, SA South Africa 2003, 2008 February-02 RSA Dept. of Correctional Services 3,024 Managed 25 years None February-27									-	, and the second		
Arthur Gorrie Correctional Centre  Brisbane, AUS  Queensland  1992  January-08  Queensland Corrective Services  890  Managed  4 years  19 years 4 months  October-35  Fulham Nalu Challenge Community Unit  West Sale, AUS  Victoria  1997, 2002  July-12  Victoria Ministry of Corrections  68  Managed  4 years  19 years 4 months  October-35  Fulham Nalu Challenge Community Unit  West Sale, AUS  Victoria  Junee, AUS  New South Wales  1993  March-14  New South Wales Correctives Services  1279  Managed  4 years  19 years 4 months  October-35  March-24  New South Wales  1993  March-14  New South Wales Corrective Services  1279  Managed  5 years  Two, Five-year  March-24  Dungavel House Immigration Removal Centre  Strathaven, SCO  United Kingdom  2013  September-11  UK. Home Office  249  Managed  5 years  Three, One year plus two-year  September-19  year  Three, One year plus two-year  September-19  year  September-19  year  Three, One year plus two-year  September-19  year  None  February-27	20	Ontario City Jan	Omano	Camornia	No Real Property	July-14	City of Ontario	***	Manageu	3 years	rwo, rinee-year	June-20
Arthur Gorrie Correctional Centre  Brisbane, AUS  Queensland  1992  January-08  Queensland Corrective Services  890  Managed  4 years  19 years 4 months  October-35  Fulham Nalu Challenge Community Unit  West Sale, AUS  Victoria  1997, 2002  July-12  Victoria Ministry of Corrections  68  Managed  4 years  19 years 4 months  October-35  Fulham Nalu Challenge Community Unit  West Sale, AUS  Victoria  Junee, AUS  New South Wales  1993  March-14  New South Wales Correctives Services  1279  Managed  4 years  19 years 4 months  October-35  March-24  New South Wales  1993  March-14  New South Wales Corrective Services  1279  Managed  5 years  Two, Five-year  March-24  Dungavel House Immigration Removal Centre  Strathaven, SCO  United Kingdom  2013  September-11  UK. Home Office  249  Managed  5 years  Three, One year plus two-year  September-19  year  Three, One year plus two-year  September-19  year  September-19  year  Three, One year plus two-year  September-19  year  None  February-27												
Arthur Gorrie Correctional Centre  Brisbane, AUS  Queensland  1992  January-08  Queensland Corrective Services  890  Managed  4 years  19 years 4 months  October-35  Fulham Nalu Challenge Community Unit  West Sale, AUS  Victoria  1997, 2002  July-12  Victoria Ministry of Corrections  68  Managed  4 years  19 years 4 months  October-35  Fulham Nalu Challenge Community Unit  West Sale, AUS  Victoria  Junee, AUS  New South Wales  1993  March-14  New South Wales Correctives Services  1279  Managed  4 years  19 years 4 months  October-35  March-24  New South Wales  1993  March-14  New South Wales Corrective Services  1279  Managed  5 years  Two, Five-year  March-24  Dungavel House Immigration Removal Centre  Strathaven, SCO  United Kingdom  2013  September-11  UK. Home Office  249  Managed  5 years  Three, One year plus two-year  September-19  year  Three, One year plus two-year  September-19  year  September-19  year  Three, One year plus two-year  September-19  year  None  February-27		DUTEDNA TRONA I										
2 Fulham Correctional Centre West Sale, AUS Victoria 1997, 2002 July-12 Victoria Ministry of Corrections 717 Managed 4 years 19 years 4 months October-35 Fulham Nalu Challenge Community Unit West Sale, AUS Victoria July-12 Victoria Ministry of Corrections 68 Managed 4 years 19 years 4 months October-35 July-12 Victoria Ministry of Corrections 68 Managed 4 years 19 years 4 months October-35 July-12 Victoria Ministry of Corrections 68 Managed 5 years 1 work Five-year March-24 Dungavel House Immigration Removal Centre Strathaven, SCO United Kingdom 2013 September-11 U.K. Home Office 249 Managed 5 years Three, One year plus two-year 5 Kutama Sinthumule Correctional Centre Louis Trichardt, SA South Africa 2003, 2008 February-02 RSA Dept. of Correctional Services 3,024 Managed 25 years None February-27		INTERNATIONAL										
2 Fulham Correctional Centre West Sale, AUS Victoria 1997, 2002 July-12 Victoria Ministry of Corrections 717 Managed 4 years 19 years 4 months October-35 Fulham Nalu Challenge Community Unit West Sale, AUS Victoria July-12 Victoria Ministry of Corrections 68 Managed 4 years 19 years 4 months October-35 3 Junee Correctional Centre June, AUS New South Wales 1993 March-14 New South Wales Correctives 21279 Managed 5 years Two, Five-year March-24 4 Dungavel House Immigration Removal Centre Strathaven, SCO United Kingdom 2013 September-11 U.K. Home Office 249 Managed 5 years Three, One year plus two-year 5 Kutama Sinthumule Correctional Centre Louis Trichardt, SA South Africa 2003, 2008 February-02 RSA Dept. of Correctional Services 3,024 Managed 25 years None February-27	1	Arthur Gorrie Correctional Centre	Brisbane, AUS	Oueensland	1992	January-08	Oueensland Corrective Services	890	Managed	5 years		June-19
Fulham Nalu Challenge Community Unit West Sale, AUS Victoria July-12 Victoria Ministry of Corrections 68 Managed 4 years 19 years 4 months October-35  3 Junee Correctional Centre Junee, AUS New South Wales 1993 March-14 New South Wales Corrective Services 1279 Managed 5 years Two, Five-year March-24  4 Dungavel House Immigration Removal Centre Strathaven, SCO United Kingdom 2013 September-11 U.K. Home Office 249 Managed 5 years Three, One year plus two-year  5 Kutama Sinthurule Correctional Centre Louis Trichardt, SA South Africa 2003, 2008 February-02 RSA Dept. of Correctional Services 3,024 Managed 25 years None February-27			,		**						Six-month extensions	
Fulham Nalu Challenge Community Unit West Sale, AUS Victoria July-12 Victoria Ministry of Corrections 68 Managed 4 years 19 years 4 months October-35  3 Junee Correctional Centre Junee, AUS New South Wales 1993 March-14 New South Wales Corrective Services 1279 Managed 5 years Two, Five-year March-24  4 Dungavel House Immigration Removal Centre Strathaven, SCO United Kingdom 2013 September-11 U.K. Home Office 249 Managed 5 years Three, One year plus two-year  5 Kutama Sinthurule Correctional Centre Louis Trichardt, SA South Africa 2003, 2008 February-02 RSA Dept. of Correctional Services 3,024 Managed 25 years None February-27	2	Fulham Correctional Centre	West Sale, AUS	Victoria	1997, 2002	July-12	Victoria Ministry of Corrections	717	Managed	4 years	19 years 4 months	October-35
3 Junee Correctional Centre Junee, AUS New South Wales 1993 March-14 New South Wales Corrective Services 1279* Managed 5 years Two, Five-year March-24 4 Dungavel House Immigration Removal Centre Strathaven, SCO United Kingdom 2013 September-11 U.K. Home Office 249 Managed 5 years Three, One year plus two-year 5 Kutama Sinthuruse Correctional Centre Louis Trichardt, SA South Africa 2003, 2008 February-02 RSA Dept. of Correctional Services 3,024 Managed 25 years None February-27	-				******						,	
4 Dungavel House Immigration Removal Centre Strathaven, SCO United Kingdom 2013 September-11 U.K. Home Office 249 Managed 5 years Three, One year plus two-year September-19 5 Kutama Sinthuruale Correctional Centre Louis Trichardt, SA South Africa 2003, 2008 February-02 RSA Dept. of Correctional Services 3,024 Managed 25 years None February-27	_				10	,				,		
5 Kutama Sinthumule Correctional Centre Louis Trichardt, SA South Africa 2003, 2008 February-02 RSA Dept. of Correctional Services 3,024 Managed 25 years None February-27	3	Junee Correctional Centre	Junee, AUS	New South Wales	1993	March-14	New South Wales Corrective Services	1279*	Managed	5 years		March-24
5 Kutama Sinthumule Correctional Centre Louis Trichardt, SA South Africa 2003, 2008 February-02 RSA Dept. of Correctional Services 3,024 Managed 25 years None February-27	4	Dungavel House Immigration Removal Centre	Strathaven, SCO	United Kingdom	2013	September-11	U.K. Home Office	249	Managed	5 years		September-19
	5	Kutama Sinthumule Correctional Centre		South Africa								
	6	Ravenhall Correctional Centre	Melbourne, AUS	Victoria	2017			1,300			None	
*Includes a 489-bed expansion of Junee Correctional Centre scheduled to be completed during 2019		Kingludge a 490 had amonaian of Junea Compating of Contract	h - dl - d + - h 1-									

 $* Includes \ a \ 489-bed \ expansion \ of \ Junee \ Correctional \ Centre \ scheduled \ to \ be \ completed \ during \ 2019.$ 



#### Adjusted EBITDAre ( Adjusted EBITDA for real estate)

Adjusted EBITDA*re* is defined as EBITDA*re* adjusted for net loss attributable to non-controlling interests, stock-based compensation expenses, pre-tax, and certain other adjustments as defined from time to time.

#### Adjusted Funds From Operations (AFFO):

Adjusted Funds from Operations, or AFFO, is defined as Normalized FFO adjusted by adding non-cash expenses such as non-real estate related depreciation and amortization, stock based compensation expense, the amortization of debt issuance costs, discount and/or premium and other non-cash interest, and by subtracting recurring consolidated maintenance capital expenditures.

## **EBITDAre** (**EBITDA** for real estate):

EBITDA*re* is defined as net income adjusted by adding provisions for income tax, interest expense, net of interest income, depreciation and amortization, and gain/loss on real estate assets, pre-tax.

# **Funds From Operations (FFO):**

Funds From Operations, or FFO, is defined in accordance with standards established by the National Association of Real Estate Investment Trusts, or NAREIT, which defines FFO as net income (loss) attributable to common shareholders (computed in accordance with United States Generally Accepted Accounting Principles), excluding real estate related depreciation and amortization, excluding gains and losses from the cumulative effects of accounting changes, extraordinary items and sales of properties, and including adjustments for unconsolidated partnerships and joint ventures.

### **Net Operating Income (NOI):**

Net Operating Income is defined as revenues less operating expenses, excluding depreciation and amortization expense, general and administrative expenses, and real estate related operating lease expense. Net Operating Income is calculated as net income adjusted by subtracting equity in earnings of affiliates, net of income tax provision, and by adding income tax (benefit) provision, interest expense, net of interest income, depreciation and amortization expense, general and administrative expenses, real estate related operating lease expense, and gain/loss on real estate assets, pre-tax.

## Normalized Funds From Operations (Normalized FFO):

Normalized Funds From Operations, or Normalized FFO, is defined as FFO adjusted for certain items which by their nature are not comparable from period to period or that tend to obscure the Company's actual operating performance, including for the periods presented net Tax Cuts and Jobs Act (TCJA) impact and tax effect of adjustments to FFO.